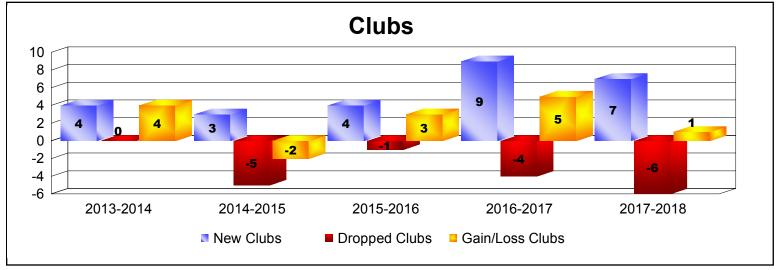
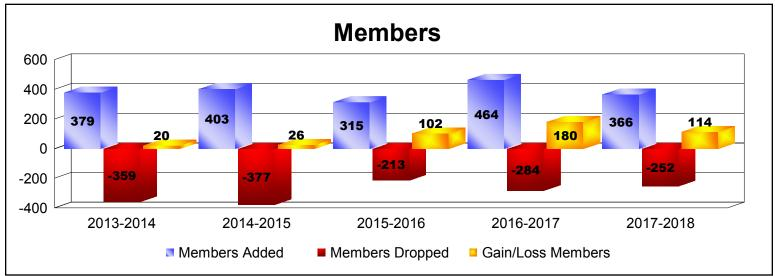
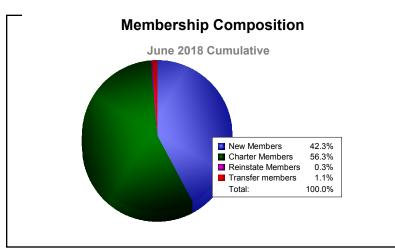
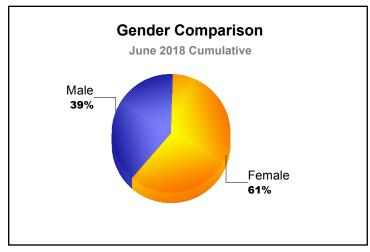
District E 4 As of June 2018 Cumulative

Year	New Clubs	Dropped Clubs	Gain/ Loss Clubs	New Members	Charter Members	Reinstate Members	Transfer Members	Total Member Added	Total Members Dropped	Gain/ Loss Members
2013-2014	4	0	4	171	149	59	0	379	-359	20
2014-2015	3	-5	-2	258	112	26	7	403	-377	26
2015-2016	4	-1	3	210	97	4	4	315	-213	102
2016-2017	9	-4	5	210	245	6	3	464	-284	180
2017-2018	7	-6	1	155	206	1	4	366	-252	114
Average	5	-3	2	201	162	19	4	385	-297	88









MBR0065 Page 1 of 1 8/27/2018 9:21:46AM